ORIGINAL RESEARCH



A hybrid solution approach for a multi-objective closed-loop logistics network under uncertainty

Mehrdad Mehrbod · Nan Tu · Lixin Miao

Received: 3 April 2014/Accepted: 9 September 2014/Published online: 23 September 2014 © The Author(s) 2014. This article is published with open access at Springerlink.com

Abstract The design of closed-loop logistics (forward and reverse logistics) has attracted growing attention with the stringent pressures of customer expectations, environmental concerns and economic factors. This paper considers a multi-product, multi-period and multi-objective closed-loop logistics network model with regard to facility expansion as a facility location-allocation problem, which more closely approximates real-world conditions. A multiobjective mixed integer nonlinear programming formulation is linearized by defining new variables and adding new constraints to the model. By considering the aforementioned model under uncertainty, this paper develops a hybrid solution approach by combining an interactive fuzzy goal programming approach and robust counterpart optimization based on three well-known robust counterpart optimization formulations. Finally, this paper compares the results of the three formulations using different test scenarios and parameter-sensitive analysis in terms of the quality of the final solution, CPU time, the level of conservatism, the degree of closeness to the ideal solution, the degree of balance involved in developing a compromise solution, and satisfaction degree.

Keywords Closed-loop logistics · Interactive fuzzy goal programming · Multi-objective problem · Robust optimization

M. Mehrbod (⊠) · N. Tu · L. Miao Research Center of Modern Logistics, Tsinghua Campus, The University Town, Shenzhen 518055, China e-mail: mehrbod.mehrdad@gmail.com

Introduction

Recently, due to increasing environmental and social concerns and associated economic benefits (Uster et al. 2007), an increasing number of companies have focused on reverse logistics in addition to forward logistics. Forward logistics encompasses material supply, production, distribution, and consumption (Krikke et al. 2003). In reverse logistics, the flow of used products includes collection, inspection/separation, recovery, disposal, and redistribution (Fleischmann et al. 2001). In a closed-loop logistics (CLL) network, which is the focus of this study, integrated management of bidirectional material movements that occur in the form of forward and reverse flows is of interest.

At the planning level, different decision-making problems arise in CLL networks. The facility location–allocation problem is one such problem, which occurs specifically at the strategic level. This type of problem includes designing a logistics configuration, selecting a facility location, assigning facilities, and determining the flow of quantity among facilities and consumers.

Real-world network design problems are often characterized by multiple and conflicting objectives. Network responsiveness is an important issue in reverse logistics. It is undesirable for customers to keep used products for an extended period of time because of the related holding costs. Therefore, companies should consider customer satisfaction in addition to minimizing costs. Optimizing such a network to trade-off between objectives is not compatible with the traditional methods. An interactive fuzzy goal programming method, by combining interactive methods, goal programming, and fuzzy programming, is highly applied to solve multi-objective problems because of its capability in controlling the satisfaction level and the



compromise degree among the objectives implicitly (Torabi and Hassini 2008).

Clearly, in CLL problems, some data cannot be absolutely reliable, e.g., one can hardly believe that the demand for a product is exactly known. As an alternative, the robust optimization (RO) approach produces an uncertainty-immunized solution to an optimization problem with uncertain data. In this paper, we are interested in determining the most effective and efficient robust counterpart formulation for multi-period, multi-product and multi-objective closed-loop logistics network model that could support facility expansion with the uncertainty in the quantity of returned products and demand. Based on the aforementioned considerations, the main contributions of this research work can be described as follows:

- 1. The design and modeling of a multi-product, multiperiod and multi-objective CLL network with respect to facility expansion.
- 2. The development of the proposed CLL model based on the hybridization of a robust counterpart optimization formulation and interactive fuzzy goal programming as an equivalent auxiliary crisp closed-loop logistics model (EACLLM).
- 3. A comparison of Soyster's, Lin's, and Bertsimas' robust counterpart optimization formulations based on the hybrid solution approach and the proposal of an appropriate formulation for facility location-allocation problems under uncertainty.

The remainder of the paper is organized as follows: first, we present a brief review of the literature on CLL networks. Then, a generalized mixed integer non-linear programming formulation is developed to design a multiperiod, multi-product and multi-objective CLL network with respect to facility expansion. The model is linearized by defining new variables and adding new constraints to the model. Then, the model is converted to an equivalent auxiliary crisp model by applying the hybridization of the robust counterpart optimization formulation (for each of the three RO formulations) and interactive fuzzy goal programming to address the uncertainty in demands and returned products with respect to multiple objectives. The computational experiments are conducted based on these three auxiliary crisp models using different test scenarios and parameter-sensitive analysis. Their performance is then evaluated in terms of the quality of the final solution, CPU time, the level of conservatism, the degree of closeness to the ideal solution, the degree of balance involved in developing a compromise solution, and satisfaction degree. Finally, conclusions are drawn and further research is discussed.

Literature review

As mentioned in the previous section, the focus of the current paper is on using a closed-loop logistics network as a combination of forward and reverse logistics. Therefore, we review papers that consider the facility location–allocation problem in CLL networks.


The minimization of total costs is the most common objective in CLL problems. In most papers, it is used as a single objective by summing different types of costs that depend on the set of decisions modeled. In contrast, multi-objective approaches have received much less attention from researchers. Most of them used fuzzy goal programming as a whole or part of their solution approach (Lee et al. 2007; Pishvaee and Torabi 2010; Mehrbod et al. 2012; Vahdani et al. 2012). Pishvaee et al. (2010) and Ramezani et al. (2013) obtained a set of pareto-optimal solutions by using a memetic algorithm and the ε -constraint method to deal with a multi-objective problem, respectively.

The deterministic model is the most common framework used by many researchers (Marin and Pelegrin 1998; Jayaraman et al. 1999; Fleischmann et al. 2001; Krikke et al. 2003; Lee et al. 2007a; Lu and Bostel 2007; Ko and Evans 2007; Min and Ko 2008; Lee and Dong 2008; Easwaran and Uster 2009; Wang and Hsu 2010; Zarei et al. 2010; Easwaran and Uster 2010; Mehrbod et al. 2014). Recently, because of the significance of uncertainty, more researchers have incorporated uncertain parameters into CLL networks. Listes (2007) formulated a generic stochastic model to solve a problem on a large-scale for a number of alternative scenarios. He considered a decomposition approach to this model based on the branch-and-cut procedure known as the integer L-shaped method. Lee et al. (2007b) explored a stochastic approach for a dynamic and multi-product problem. To solve the proposed model, a solution approach integrating a sample average approximation method with a simulated annealing-based heuristic algorithm was developed. In 2010, Lee et al. (2010) presented a two-stage stochastic model that accounts for a number of alternative scenarios. The model was constructed based on stochastic demand and used products with known distribution. Wang and Hsu (2010) proposed a generalized model in which stochastic demand, the reusable rate of used products, and the disposal rate are expressed by fuzzy numbers. Pishvaee et al. (2009, 2011) developed CLL networks in a stochastic programming and a robust counterpart optimization formulation, respectively. In the latter paper, a single-objective, single-product, single-period CLL problem was developed by using Ben-Tal's robust formulation. Then, the result was compared with the deterministic model under different test scenarios. In 2010, a possibilistic



Table 1 Review of papers in CLL network	f papers in CLL	network											
Paper	Problem		Obj. Function		Solution approach				Facility	Period		Product	
	Deterministic	Uncertainty	Single Multi	Exact	Stochastic	Robust Opt.	Fuzzy	Other	expansion	Single N	Multi	Single	Multi
				alg.	prog.	Soyster Lin (Ben- Tal)	Bertsimas prog.						
Easwaran and Uster (2009)	~		~	\mathbf{i}				>		~			>
Easwaran and Uster (2010)	\mathbf{i}		\mathbf{i}	\mathbf{i}						\mathbf{i}			\mathbf{i}
El-Sayed et al. (2010)		\mathbf{i}	\mathbf{i}		\mathbf{i}					e	>	>	
Fleischmann et al. (2001)	\mathbf{i}		\mathbf{i}					\mathbf{i}		\mathbf{i}	,	>	
Jayaraman et al. (1999)	\mathbf{i}		\mathbf{i}					\mathbf{i}		\mathbf{i}			\mathbf{i}
Ko and Evans (2007)	\mathbf{i}		\mathbf{i}					\mathbf{i}	\mathbf{i}	¢	>		\mathbf{i}
Krikke et al. (2003)	\mathbf{i}		\mathbf{i}					\mathbf{i}		\mathbf{i}			\rightarrow
Lee et al. (2007a)	\mathbf{i}		\mathbf{i}				~	\mathbf{i}		\mathbf{i}	,	>	
Lee et al. (2007b)		\rightarrow	\rightarrow		\rightarrow					\mathbf{i}			>
Lee et al. (2010) Lee and Dong	~	\mathbf{i}	>>		>			\mathbf{i}		>>	x		\mathbf{i}
(2008) I istas (2007)		~	. ~	~						. ~		. ~	
Lu and Bostel	\mathbf{i}	>	~ ~	>>						>>		>>	
(2007) Marin and Pelegrin (1998)			~	\mathbf{i}						\mathbf{i}	,		
Mehrbod et al. (2012)	>		>				~				\mathbf{i}		\mathbf{i}
Min and Ko (2008)	\mathbf{i}		\mathbf{i}					\mathbf{i}	\mathbf{i}		>		$\mathbf{>}$
Pishvaee et al. (2009)		\mathbf{i}	>		\mathbf{i}					\mathbf{i}	,		
Pishvaee et al. (2010)	\mathbf{i}		\mathbf{i}					\mathbf{i}		\mathbf{i}	,	>	
Pishvaee et al. (2011)		\mathbf{i}	\mathbf{i}			~				\mathbf{i}	,	>	
Pishvaee and Torabi (2010)	~	\mathbf{i}	$\overline{}$		\mathbf{i}		~			٢	>	>	

🖄 Springer



mixed integer programming model was proposed to address multi-period closed-loop logistics under uncertainty by Pishvaee and Torabi (2010). To solve the proposed model, an interactive fuzzy solution approach was developed by combining a number of efficient solution approaches from the recent literature. In 2010, a CLL network was constructed under risk in a stochastic mixed integer linear programming formulation as a multi-stage stochastic program by El-Sayed et al. (2010), Vahdani et al. (2012) developed a hybrid solution approach by combining Ben-Tal's robust optimization, queuing theory, and fuzzy programming to solve a multi-objective CLL model.

As can be seen from Table 1, a few authors considered facility expansion in their models. Ko and Evans (2007) presented a mixed integer nonlinear programming model that is a multi-period, two-echelon, multi-commodity, capacitated network design problem, considering forward and reverse flows simultaneously. In this paper, 3PLs must handle facility opening, facility closing, and expansion decisions over time to manage their networks based on the trade-offs for the various customers. Finally, to solve the model, they proposed a GA-based heuristic that consists of genetic operations and simplex transshipment algorithm.

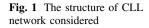
In 2008, Min and Ko (2008) proposed a multi-product multi-period closed-loop logistics network with regard to facility expansion as a facility location-allocation problem and a genetic algorithm that can solve the mixed-integer programming model.

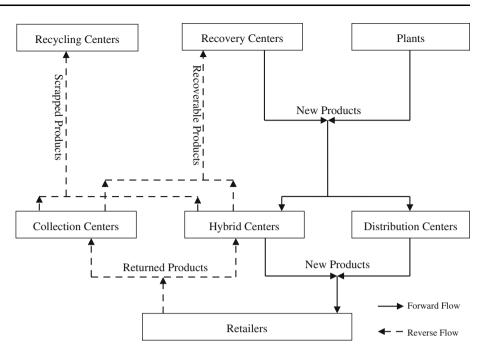
A more detailed classification of the literature is illustrated in Table 1. The characteristics of the problem that will be discussed in this paper are presented in the last row of Table 1. As shown in Table 1 the main difference of the problem in question compared to those discussed in the literature are the solution approach and also network structure.

Research problem

Problem definition

A depiction of the CLL network considered in this paper is provided in Fig. 1. The network is multi-echelon, consisting of a plant, retailers, and distribution, collection, hybrid, recovery and recycling centers. In such a logistics network, hybrid centers offer potential cost savings by hosting distribution and collection centers in the same location. In the forward flow, the plants and recovery centers are connected to retailers through distribution and hybrid centers. In the reverse flow, returned products are sent to collection and hybrid centers by retailers, and after separating, the recoverable products are shipped to recovery centers and scrapped products are carried to recycling centers.





Recovered products are inserted in the forward network and are considered identical to new products.

Facility expansion is the process of adding capacity over time to satisfy rising demand. Facility expansion decisions in the business sector generally add up to a massive commitment of capital. The efficient investment of capital depends on making appropriate decisions in individual expansion undertakings. Planning for facility expansion consists, primarily, of determining future expansion times, sizes, and locations to support anticipated demand growth. This activity forms a crucial part of the strategic level decision making in many applications. Examples can be found in heavy process industries (Sahinidis and Grossmann 1992), communication networks (Laguna 1998), electric utilities (Murphy and Weiss 1990), automobile industries (Eppen et al. 1989), service industries (Berman and Ganz 1994), and in electronic goods and semiconductor industries (Swaminathan 2000).

This model, unlike the existing location models, considers facility expansion over time to manage the network based on the trade-offs for various situations. Thus, we may increase the utilization rate of facilities and decrease the total cost in addition to more closely approximating real cases.

We consider a decision horizon that includes multipleperiods and multiple-products in the proposed model. The flow quantities between facilities belonging to different echelons are determined according to demand, return, and other periodic-based parameters during each period. As such, this paper assumes that the demand for products and the number of returned products are uncertain over the planning time horizon. The other main assumptions used in the problem formulation are as follows:

- a) All returned products from retailers must be collected, and all demand from retailers must be satisfied.
- b) There is no direct connection between plants/recovery/recycling centers and retailers in either direction.
- c) A recycling center is a storage place for scrapped products. Therefore, we do not consider any processing cost for this type of facility.
- d) There is no missing product during the process of forward logistics.
- e) The model supported facility expansion for each facility except for plants and recycling centers.

In this network, cost minimization and the minimization of the total delivery and collection times are considered the two major objectives. The first objective is related to supply chain network efficiency, and the second is related to network responsiveness. Optimizing the network involves trade-offs between these two objectives.

Model formulation

The following notation is used in the formulation of the CLL problem.

Sets and indexes

$I, i \land J, j \land K, k \land L, h$	Set and index of plants\ distribution\
$R, r \land S, s$	retailer\ collection\ recovery\
	recycling centers;
<i>P</i> , <i>p</i>	Set and index of products;
<i>T</i> , <i>t</i>	And index of time periods;



Parameters

AC_p	Per unit storage capacity by product <i>p</i> ;
AR_{kp}^{t}	Rate of return percentage of product
A Ct	p from retailer k at period t ;
AS_p^t	Rate of unrecoverable percentage of product <i>p</i> at period <i>t</i> ;
CD\CC	Cost of delay in product
00100	delivery/collection for per product in
	per unit of time;
CI_{ip}	Maximum production capacity of
-	plant i for product p at each period;
$CJ_j/CL_l/CR_r/CS_s$	Maximum capacity of distribution
	center j\collection center Arecovery
	center r \recycling center s at each
õ	period; Demond of product n at rateilar k at
\widetilde{DP}_{kp}^{t}	Demand of product p at retailer k at time period t ;
EC_{kp}^{t}	Expected collection time of product
$\Sigma \mathcal{C}_{kp}$	p for retailer k at period t;
ED_{kn}^{t}	Expected delivery time of product
"P	p for retailer k at period t ;
$EJ_j^t/EL_l^t/ER_r^t$	Operating cost of expanding standard
	size in distribution center <i>j</i> \collection
	center Λ recovery center r at period t ;
FH_h^t	Fixed saving cost associated with
	opening distribution centers and collection center at location h at
	period $t, h \in H$, $H \subset J$, $H \subset L$;
$FJ_{i}^{t}/FL_{l}^{t}/FR_{r}^{t}/FS_{s}^{t}$	Fixed cost of opening distribution
<i>ji li ii</i> s	center <i>j</i> \collection center \Arecovery
	center <i>r</i> \recycling center <i>s</i> at period <i>t</i> ;
$GJ_j \backslash GL_l \backslash GR_r$	Standard expansion size of
	distribution center <i>j</i> \collection center
Mat / Mart / Mont	Arecovery center r ;
$MJ_j^t/ML_l^t/MR_r^t$	Maximum number for standard expansion size of distribution center
	Acollection center Arecovery center r at
	period <i>t</i> ;
PI_{ip}	Manufacturing cost per unit of
T	product p at plant i ;
PJ_{jp}/PL_{lp}	Processing cost per unit of product p at
	distribution center j collection center l ;
PR_{rp}	Remanufacturing cost per unit of
TC	product p at recovery center r ;
TC_{klp}	Collection time of product p from retailer k by collection center l ;
TD_{ikp}	Delivery time of product p from
укр	distribution center j to retailer k ;
$D^t = \left\{ j \middle TD_{jkp} \right\}$	And $C^t \{ l TC_{klp} \ge EC_{kp} \}$ at period t ;
$\geq ED_{kp}.$	$(1 mp = -mp) = r^{-1}$
— ~ y J	

 $TI_{ijp}/TJ_{jkp}/TK_{klp}/$ Transportation cost per unit of $TL_{lrp}/TS_{lsp}/TR_{rjp}$ product *p* from *i* to *j*\ *j* to *k*\ *k* to $\land l$ to *r*\ *l* to *s*\ *r* to *j*;

Decision Variable

Decision van	labic
QI_{ijp}^t	Quantity of product p shipped from plant i to distribution center j at period t ;
QJ_{jkp}^{t}	Quantity of product p shipped from distribution center j to retailer k at period t ;
QK_{klp}^{t}	Quantity of product p shipped from retailer k to collection center l at period t ;
QL_{lrp}^{t}	Quantity of product p shipped from collection center l to recovery center r at period t ;
QR_{rjp}^{t}	Quantity of product p shipped from recovery center r to distribution center j at period t ;
QS_{lsp}^{t}	Quantity of product p shipped from collection center l to recycling center s at period t ;
$XJ_j^t = 1$	If a distribution center is opened at location <i>j</i> at period <i>t</i> , zero otherwise;
$XL_l^t = 1$	If a collection center is opened at location l at period t , zero otherwise;
$XR_r^t = 1$	If a recovery center is opened at location <i>r</i> at period <i>t</i> , zero otherwise;
$XS_s^t = 1$	If a recycling center is opened at location <i>s</i> at period <i>t</i> , zero otherwise;
$ZJ_j^t/ZL_l^t/ZR_r^t$	Number of standardized expansion in distribution center β collection center Λ recovery center r at period t ;
The CLL p	roblem can be formulated as follows:
-	ening cost + Expansion cost Transportation cost + Processing cost
	(1)

$$\begin{split} & \left(\sum_{j} FJ_{j}^{1}XJ_{j}^{1} + \sum_{t \geq 2} \sum_{j} FJ_{j}^{t}XJ_{j}^{t} \left(1 - XJ_{j}^{t-1} \right) \right. \\ & + \sum_{l} FL_{l}^{1}XL_{l}^{1} + \sum_{t \geq 2} \sum_{l} FL_{l}^{t}XL_{l}^{t} \left(1 - XL_{l}^{t-1} \right) \\ & + \sum_{r} FR_{r}^{1}XR_{r}^{1} + \sum_{t \geq 2} \sum_{r} FR_{r}^{t}XR_{r}^{t} \left(1 - XR_{r}^{t-1} \right) \\ & + \sum_{s} FS_{s}^{1}XS_{s}^{1} + \sum_{t \geq 2} \sum_{s} FS_{s}^{t}XS_{s}^{t} \left(1 - XS_{s}^{t-1} \right) \\ & - \sum_{h=j=l} FH_{h}^{1}XJ_{h}^{1}XL_{h}^{1} \\ & - \sum_{t \geq 2} \sum_{h=j=l} FH_{h}^{t}XJ_{h}^{t}XL_{h}^{t} \left(1 - XJ_{h}^{t-1}XL_{h}^{t-1} \right) \\ & + \sum_{t} \sum_{j} EJ_{j}^{t}ZJ_{j}^{t} + \sum_{t} \sum_{l} EL_{l}^{t}ZL_{l}^{t} + \sum_{t} \sum_{r} ER_{r}^{t}ZR_{r}^{t} \\ & + \sum_{t} \sum_{p} \sum_{j} \sum_{i} TI_{ijp}QI_{ijp}^{t} + \sum_{t} \sum_{p} \sum_{s} \sum_{l} TJ_{jkp}QJ_{jkp}^{t} \\ & + \sum_{t} \sum_{p} \sum_{p} \sum_{r} \sum_{l} TL_{lrp}QL_{lrp}^{t} + \sum_{t} \sum_{p} \sum_{s} \sum_{l} TS_{lsp}QS_{lsp}^{t} \\ & + \sum_{t} \sum_{p} \sum_{p} \sum_{j} \sum_{i} PI_{ip}QI_{ijp}^{t} + \sum_{t} \sum_{p} \sum_{k} \sum_{j} PJ_{jp}QJ_{jkp}^{t} \\ & + \sum_{t} \sum_{p} \sum_{p} \sum_{r} \sum_{l} PL_{lp}QI_{lrp}^{t} \\ & + \sum_{t} \sum_{p} \sum_{p} \sum_{s} \sum_{l} PL_{lp}QS_{lsp}^{t} + \sum_{t} \sum_{p} \sum_{p} \sum_{r} PR_{rp}QR_{tjp}^{t} \end{split}$$

+ Min Z₂ = Delivery time + Collection time

$$CD\sum_{t}\sum_{p}\sum_{k}\sum_{j\in D'} (TD_{jkp} - ED_{kp}^{t}) QJ_{jkp}^{t}$$

$$+ CC\sum_{t}\sum_{p}\sum_{k}\sum_{l\in C'} (TC_{klp} - EC_{kp}^{t}) QK_{klp}^{t}$$

$$(2)$$

subject to:

$$\sum_{j} Q J_{jkp}^{t} \ge D P_{kp}^{t} \quad \forall t, \ p, \ k \tag{3}$$

$$\sum_{l} QK_{klp}^{t} \ge AR_{kp}^{t} DP_{kp}^{t} \quad \forall t, \ p, \ k$$
(4)

$$\sum_{i} QI_{ijp}^{t} + \sum_{r} QR_{rjp}^{t} = \sum_{k} QJ_{jkp}^{t} \quad \forall t, \ p, \ j$$
(5)

$$(1 - AS_p^t) \sum_k QK_{klp}^t = \sum_r QL_{lrp}^t \quad \forall t, \ p, \ l \tag{6}$$

$$AS_{p}^{t}\sum_{k}QK_{klp}^{t} = \sum_{s}QS_{lsp}^{t} \quad \forall t, p, l$$

$$(7)$$

$$\sum_{l} QL_{lrp} = \sum_{j} QK_{rjp} \quad \forall l, p, r$$

$$\sum_{i} QI_{ijp}^{t} \leq CI_{ip} \quad \forall t, p, i$$
(8)

$$\sum_{p} AC_{p} \left(\sum_{i} \mathcal{Q}I_{ijp}^{t} + \sum_{r} \mathcal{Q}R_{rjp}^{t}\right) \leq CJ_{j}XJ_{j}^{t} + \sum_{\theta=1}^{t} GJ_{j}ZJ_{j}^{\theta}$$

$$\forall t, j$$
(10)

$$\sum_{p} AC_{p} \sum_{k} QK_{klp}^{t} \leq CL_{l}XL_{l}^{t} + \sum_{\theta=1}^{t} GL_{l}ZL_{l}^{\theta} \quad \forall t, \ l \quad (11)$$

$$\sum_{p} AC_{p} \sum_{l} QL_{lrp}^{t} \leq CR_{r} XR_{r}^{t} + \sum_{\theta=1}^{t} GR_{r} ZR_{r}^{\theta} \quad \forall t, r$$
(12)

$$\sum_{p} AC_{p} \sum_{l} QS_{lsp}^{t} \le CS_{s} XS_{s}^{t} \quad \forall t, s$$

$$\tag{13}$$

$$XJ_j^{t+1} \ge XJ_j^t \quad \forall t, \ j \tag{14}$$

$$XL_l^{t+1} \ge XL_l^t \quad \forall t, \ l \tag{15}$$

$$XR_r^{t+1} \ge XR_r^t \quad \forall t, \ r \tag{16}$$

$$XS_s^{t+1} \ge XS_s^t \quad \forall t, \ s \tag{17}$$

$$ZJ_j^t \le MJ_j^t * XJ_j^t \quad \forall t, \ j \tag{18}$$

$$ZL_l^t \le ML_l^t * XL_l^t \quad \forall t, \ l \tag{19}$$

$$ZR_r^t \le MR_r^t * XR_r^t \quad \forall t, \ r \tag{20}$$

$$XJ_{j}^{t}, XL_{l}^{t}, XR_{r}^{t}, XS_{s}^{t} \in \{0, 1\} \quad \forall t, j, r, l, s$$
 (21)

$$\begin{array}{l}
QI_{ijp}^{t}, QJ_{jkp}^{t}, \ QK_{klp}^{t}, \ QL_{lrp}^{t}, \ QS_{lsp}^{t}, \ QR_{rjp}^{t} \ge 0 \\
\forall t, \ p, \ i, \ j, \ k, \ l, \ r, \ s
\end{array}$$
(22)

$$ZJ_j^t, ZL_l^t, ZR_r^t$$
 integer $\forall t, j, l, r$ (23)

Constraint (3) ensures that the demands of all of the customers are satisfied. Constraint (4) ensures that the

returned products from all of the customers are collected. Constraints (5, 6, 7, 8) impose the flow balance at the distribution, collection, recovery and recycling centers. Constraints (9, 10, 11, 12, 13) are capacity constraints on facilities, including that on expansion size over the time period, prohibiting a certain number of products, returned products, and recoverable and recyclable products from being transferred to facilities that are not open. Constraints (14, 15, 16, 17) guarantee that the open facilities cannot be closed during the following periods. Constraints (18, 19, 20) ensure that the expansion of a facility is only possible if the facility has already been opened and impose a maximum standardized expansion for each type of facility at each time period. Finally, Constraints (21, 22, 23) enforce binary, nonnegativity, and integer restrictions on decision variables.

In the objective function, there are several nonlinear terms to be considered. These are associated with the fixed cost of opening distribution, collection, recovery, and recycling centers and the fixed savings cost of a hybrid facility. Each of them involves the multiplication of two binary variables (XJ_j^t, XJ_j^{t-1}) , (XL_l^t, XL_l^{t-1}) , (XR_r^t, XR_r^{t-1}) , (XS_s^t, XS_s^{t-1}) , and (XJ_h^t, XL_h^t) . Therefore, the above model is linearized by defining new variables as follows.

First, using $X'J_j^t = XJ_j^t (1 - XJ_j^{t-1})$, the following constraints are added to the model:

$$XJ_j^t + XJ_j^{t-1} + X'J_j^t \le 2 \qquad \forall t \ge 2, \ j$$

$$(24)$$

$$XJ_j^t + XJ_j^{t-1} - X^{\prime}J_j^t \ge 0 \qquad \forall t \ge 2, j$$

$$(25)$$

$$2XJ_{j}^{t} - XJ_{j}^{t-1} - X'J_{j}^{t} \le 1 \qquad \forall t \ge 2, \ j$$
(26)

$$-2XJ_{j}^{t} + XJ_{j}^{t-1} + X'J_{j}^{t} \le 1 \qquad \forall t \ge 2, \ j$$
(27)

Constraint (24) ensures that if $XJ_j^t = 1$ and $XJ_j^{t-1} = 1$, $X'J_j^t$ should be zero; constraint (25) ensures that if $XJ_j^t = 0$ and $XJ_j^{t-1} = 0$, $X'J_j^t$ should be zero; constraint (26) ensures that if $XJ_j^t = 1$ and $XJ_j^{t-1} = 0$, $X'J_j^t$ should be one; and constraint (27) ensures that if $XJ_j^t = 0$ and $XJ_j^{t-1} = 1$, $X'J_j^t$ should be zero.

Second, using $X'L_l^t = XL_l^t(1 - XL_l^{t-1})$, $X'R_r^t = XR_r^t(1 - XR_r^{t-1})$, and $X'S_s^t = XS_s^t(1 - XS_s^{t-1})$, based on the same logic was applied for the fixed cost of opening a distribution center, the following constraints should also be added to the model:

$$XL_{l}^{t} + XL_{l}^{t-1} + X'L_{l}^{t} \le 2 \qquad \forall t \ge 2, \ l$$
 (28)

$$XL_{l}^{t} + XL_{l}^{t-1} - X'L_{l}^{t} \ge 0 \qquad \forall t \ge 2, \ l$$
(29)

$$2XL_{l}^{t} - XL_{l}^{t-1} - X'L_{l}^{t} \le 1 \qquad \forall t \ge 2, \ l$$
(30)

$$-2XL_{l}^{t} + XL_{l}^{t-1} + X'L_{l}^{t} \le 1 \qquad \forall t \ge 2, \ l$$
(31)



$$\begin{aligned} XR_{r}^{t} + XR_{r}^{t-1} + X'R_{r}^{t} &\leq 2 \qquad \forall t \geq 2, \ r \end{aligned} \tag{32} \\ XR_{r}^{t} + XR_{r}^{t-1} - X'R_{r}^{t} &\geq 0 \qquad \forall t \geq 2, \ r \end{aligned} \tag{33} \\ 2XR_{r}^{t} - XR_{r}^{t-1} - X'R_{r}^{t} &\leq 1 \qquad \forall t \geq 2, \ r \end{aligned} \tag{34}$$

$$-2XR_{r}^{t} + XR_{r}^{t-1} + X'R_{r}^{t} \le 1 \qquad \forall t \ge 2, \ r$$
(35)

$$XS_{s}^{t} + XS_{s}^{t-1} + X'S_{s}^{t} \le 2 \qquad \forall t \ge 2, s$$
 (36)

$$XS_s^t + XS_s^{t-1} - X'S_s^t \ge 0 \qquad \forall t \ge 2, s$$

$$(37)$$

 $2XS_{s}^{t} - XS_{s}^{t-1} - X'S_{s}^{t} \le 1 \qquad \forall t \ge 2, \ s$ (38)

$$-2XS_{s}^{t} + XS_{s}^{t-1} + X'S_{s}^{t} \le 1 \qquad \forall t \ge 2, \ s$$
(39)

Finally, the nonlinear terms, with respect to the fixed savings cost of a hybrid facility, are linearized through following two steps.

In the first step, a new variable $XH_{h=j=l}^{t} = XJ_{j}^{t}XL_{l}^{t}$ is defined as.

 $XH_{h=j=l}^{t} = 1$ if a distribution center and a collection center are opened at location *h* in period t and zero otherwise. According to the new variable, the transformed terms are

$$\frac{\sum_{t=1}\sum_{h=j=l}FH_h^1XH_h^1}{-\sum_{t\geq 2}\sum_{h=j=l}FH_h^tXH_h^t(1-XH_h^{t-1})}$$

However, though the objective function minimizes costs, it has a tendency to make the value of the variable XH_h^t equal to 1, and we should only limit the value of XH_h^t to 1 when both XJ_j^t and XL_l^t are equal to 1. This can be achieved by adding the following constraints to the model.

$$2XH_{h=j=l}^{t} \le XJ_{j}^{t} + XL_{l}^{t} \quad \forall t, j, l$$

$$\tag{40}$$

$$-XH_{h=j=l}^{t} + XJ_{j}^{t} + XL_{l}^{t} \le 1 \quad \forall t, j, l$$

$$(41)$$

In the second step, using $X'H_h^t = XH_h^t(1 - XH_h^{t-1})$, based on the same logic that was applied for the fixed cost of opening other centers, the following constraints should be added to the model:

$$XH_h^t + XH_h^{t-1} + X'H_h^t \le 2 \qquad \forall t \ge 2, \ h \tag{42}$$

$$XH_h^t + XH_h^{t-1} - X'H_h^t \ge 0 \qquad \forall t \ge 2, h$$

$$(43)$$

$$2XH_h^t - XH_h^{t-1} - X'H_h^t \le 1 \qquad \forall t \ge 2, \ h \tag{44}$$

$$-2XH_{h}^{t} + XH_{h}^{t-1} + X'H_{h}^{t} \le 1 \qquad \forall t \ge 2, \ h$$
(45)

Solution approach

The proposed CLL network model is a multi-objective mixed integer linear programming formulation under uncertainty. To solve this model, a two-phase approach is proposed. In the first phase, the original model is formulated into a robust counterpart optimization problem by applying three well-known robust optimization



formulations. Then, in the second phase, using an interactive fuzzy goal programming method, each of the robust optimization models is converted to an equivalent auxiliary crisp closed-loop logistics model (EACLLM) to find the final preferred compromise solution.

Robust optimization formulations

Sensitivity analysis (SA) and stochastic optimization (SO) are two classical approaches to addressing parameter uncertainty. The goal of SA is only to analyze a solution, not to produce a solution that is uncertainty-immunized to data changes (Mulvey and Vanderbei 1995).

Under SO, the feasibility of a solution is determined by chance constraints; these constraints can destroy the convexity properties and considerably increase the level of complexity of the initial model (Sim 2004). They immunize the solution in some probabilistic sense to stochastic uncertainty.

A more recent approach to optimization under uncertainty is robust optimization (RO). In contrast to SO, RO does not require uncertainty data with a known probability distribution and chance constraints. Unlike SO, RO generates a solution that is optimal for all realization of uncertain data. In the following section, we present the three most well-known RO formulations based on the nominal mixed integer linear model below:

Minimize cx

s.t
$$\sum_{j} a_{ij} x_j \le b_i$$
 $\forall i$
 $L \le x \le U$
x. binary or continuous $\forall i$
(46)

 x_j binary or continuous $\forall j$

In this paper, we assume that data uncertainty affects only the elements of the right-hand-side (RHS) column coefficients. To address the assumption in Soyster's and Bertsimas' RO formulations, we can introduce a new variable x_{n+1} , which is a binary variable with a fixed value of 1, and rewrite model (46) as follows:

Minimize cx

s.t
$$\sum_{j} a_{ij} x_j - \widetilde{b}_i x_{n+1} \le 0 \quad \forall i$$

 $L \le x \le U$
 x_i binary or continuous $\forall i$
(47)

 x_j binary or continuou

 $1 \leq x_{n+1} \leq 1$

The uncertainty parameter, \tilde{b}_i , takes on values according to a symmetric distribution with a mean equal to the nominal value b_i in the interval $[b_i - \hat{b}_i, b_i + \hat{b}_i]$, where \hat{b}_i represents the variation amplitude.

Soyster's formulation

Soyster (1973) was one of the first researchers to propose a RO formulation to produce a solution that is feasible for any realization of uncertain data that belong to a convex set. The formulation admits the maximum degree of conservatism.

Minimize
$$cx$$

s.t $\sum_{j} a_{ij}x_j + \sum_{j \in J_i} \hat{a}_{ij}u_j \le b_i \quad \forall i$
 $L \le x \le U$
 $-u_j \le x_j \le u_j \quad \forall j$
 $u_j \ge 0 \quad \forall j$
(48)

where J_i is the set of coefficients in row *i* that are subject to uncertainty. Each entry a_{ij} , $j \in J_i$ is formulated as a symmetric and bounded random variable \tilde{a}_{ij} , $j \in J_i$ (Ben-Tal and Nemirovski 2000) that takes on values $[a_{ij} - \hat{a}_{ij}, a_{ij} + \hat{a}_{ij}]$. Based on the above formulation, model (47) adopts the following form:

s.t
$$\sum_{j} a_{ij}x_{j} - b_{i}x_{n+1} - \hat{b}_{i}u_{n+1} \le 0 \quad \forall i$$

$$L \le x \le U$$

$$x_{j} \text{ binary or continuous } \forall j$$

$$1 \le x_{n+1} \le 1, \ -u_{n+1} \le x_{n+1} \le u_{n+1}$$
(49)

As seen, in this formulation, the maximum variation is considered that affords the highest protection against uncertainty.

Lin's formulation

To address the extreme conservatism in Soyster's formulation, Ben-Tal and Nemirovski (2000) developed a number of RO formulations and applications and presented a detailed analysis of the RO framework in linear programming. In 2004, Lin et al. (2004) extended Ben-Tal's formulation to mixed integer programming problems as follows:

Minimize cx

s.t
$$\sum_{j} a_{ij} x_{j} + \varepsilon \left[\sum_{j \in J_{i}} \left| a_{ij} \right| u_{ij} + \Omega \sqrt{\sum_{j \in J_{i}} a_{ij}^{2} z_{ij}^{2} + b_{i}^{2}} \right]$$
$$\leq b_{i} + \delta \max \left[1, |b_{i}| \right] \quad \forall i$$
$$- u_{ij} \leq x_{j} - z_{ij} \leq u_{ij} \quad \forall i, j$$
$$L \leq x \leq U$$
(50)

where the coefficient and the right-hand-side parameters (respectively a_{ij} and b_i) in row *i* are subject to uncertainty.

In the following, we present model (46) according to the Lin's formulation for bounded and symmetric uncertainty: Minimize cx

s.t
$$\sum_{j} a_{ij} x_{j} + \varepsilon \Omega b_{i} \leq b_{i} + \delta \max[1, |b_{i}|] \quad \forall i$$

$$L \leq x \leq U$$

$$x_{j} \text{ binary or continuous } \quad \forall j$$
(51)

where δ and ϵ are infeasibility tolerance and uncertainty level, respectively. Assume that the uncertain data are distributed as follows:

$$\widetilde{b}_i = (1 + \varepsilon \xi_i) \ b_i \tag{52}$$

where ξ_i are random variables that are distributed symmetrically over the interval [-1,1]. As shown by the authors (Lin et al. 2004), in this formulation, the probability that the *i* constraint is violated is at most $k = \exp(-\Omega_i^2/2)$, where Ω is a positive parameter that depends on the decision maker to tradeoff robustness and quality of the solution.

Bertsimas' formulation

Because Ben-Tal's formulation leads to a non-linear model and no guarantee regarding the probability that the robust solution is feasible, it is highly desirable to develop a method that addresses these drawbacks. Bertsimas and Sim (2004) proposed a new RO formulation with a parameter Γ_i for every constraint. In this formulation, each uncertainty parameter is assumed to take on a value from within a symmetric interval around a nominal value, and the parameter Γ_i for each constraint limits the uncertainty parameters that can simultaneously take on their worst-case value. The parameter Γ_i controls the trade-off between the probability of violation and the effect to the objective function of the nominal problem. They proposed the following non-linear formulation:

Minimize cx

s.t
$$\sum_{j} a_{ij}x_{j} + \max_{\{S_{i} \cup \{t_{i}\} | S_{i} \subseteq J_{i}, |S_{i}| = \lfloor \Gamma_{i} \rfloor, t_{i} \in J_{i} \setminus S_{i}\}} \left\{ \sum_{j \in S_{i}} \widehat{a}_{ij}u_{j} + (\Gamma_{i} - \lfloor \Gamma_{i} \rfloor)a_{it_{i}}u_{t_{i}} \right\} \leq b_{i} \quad \forall i$$

$$L \leq x \leq U$$

$$-u_{j} \leq x_{j} \leq u_{j} \quad \forall j$$

$$u_{j} \geq 0 \qquad \forall j$$
(53)



where $J_i = \{j | \hat{a}_{ij} \succ 0\}$, $\Gamma_i = [0, |J_i|]$ and can also take non-integer value, S_i represents the subset that contains $\lfloor \Gamma_i \rfloor$ uncertain parameters in the constraint, and t_i is an index used to describe an additional uncertain parameter if Γ_i is not an integer. Thus, when $\Gamma_i = 0$, constraint (53) is equivalent to that of the nominal problem. Similarly, if $\Gamma_i = |J_i|$, we have Soyster's formulation. Therefore, this allows for an adjustment between the robustness of the formulation and the level of conservatism of the solution. The above robust formulation has an equivalent linear formulation on whose basis model (47) is rewritten as follows:

Minimize cx

s.t
$$\sum_{j} a_{ij}x_{j} - b_{i}x_{n+1} - z_{i}\Gamma_{i} - \sum_{j \in J_{i}} p_{ij} \leq 0 \quad \forall i$$
$$z_{i} + p_{ij} \geq \widehat{b}_{i}u_{n+1} \quad \forall i, j$$
$$-u_{n+1} \leq x_{n+1} \leq u_{n+1}$$
$$p_{ij} \geq 0 \quad \forall i, j$$
$$z_{i} \geq 0 \quad \forall i$$
$$u_{n+1} \geq 0$$
$$1 \leq x_{n+1} \leq 1$$
$$L \leq x \leq U$$
$$x_{i} \text{ binary or continuous } \quad \forall i$$

For this robust counterpart formulation, Bertsimas and Sim calculated the probability of violation of the *i*th constraint. Specifically, if the uncertain coefficient parameter \tilde{b}_i follows a symmetric distribution and takes values in the range $[b_i - \hat{b}_i, b_i + \hat{b}_i]$, then the probability that the *i*th constraint is violated satisfies the following constraint as follows:

$$P\left(\sum_{j} a_{ij}x_{j} - \tilde{b}_{i}x_{n+1}^{*} \ge 0\right) \le \frac{1}{2^{n}} \left\{ (1 - \mu)\binom{n}{\lfloor\nu\rfloor} + \sum_{l=\lfloor\nu\rfloor+1}^{n} \binom{n}{l} \right\}$$
$$\le (1 - \mu)C(n, \lfloor\nu\rfloor) + \sum_{l=\lfloor\nu\rfloor+1}^{n} C(n, l)$$
(55)

where
$$n = |J_i|$$
, $v = \frac{\Gamma_i + n}{2}$, and $\mu = v - \lfloor v \rfloor$

$$C(n, l) = \begin{cases} \frac{1}{2^n} & \text{(if } l = 0 \text{ or } l = n) \\ \frac{1}{\sqrt{2\pi}} \sqrt{\frac{n}{(n-l)l}} \exp\left\{n \log\left(\frac{n}{2(n-l)}\right) + l \log\left(\frac{n-l}{l}\right)\right\} & \text{otherwise} \end{cases}$$

Interactive fuzzy goal programming (IFGP)

In 1955, Charnes introduced goal programming (GP) in a single-objective linear programming problem (Deb 2008). The application quickly spread to a number of areas, such as multi-objective decision-making problems (Chao-Fang



2007). GP is the most popular approach used to handle multiple and conflicting objective problems. Instead of trying to optimize the objective function, the decision maker is asked to specify a goal or target value as a linguistic variable that is the most desirable value for that function. This facility makes impreciseness in a system which fuzzy set theory gives an opportunity to handle linguistic terms. The notion of a fuzzy set spread widely to various fields after Zimmermann and Zysno (1983) generalized the classical concept of connectives in fuzziness by combining an "and-operator" and an "or-operator" using a parameter $\gamma \in [0, 1]$ to solve fuzzy linear programming problems. Because of the nonlinear structure of these connectives in mathematical programming problems and because the efficiency of the solution yielded by the max-min operator is not guaranteed (Li et al. 2006), various approaches have been proposed to remove these deficiencies. In 2008, Torabi and Hassini (2008) developed an interactive fuzzy goal programming (IFGP) formulation based on the Lai and Hwang's approach (Lai and Hwang 1993) and Werners' approach (Werners 1988). They proved that not only can the new model (4) produce both unbalanced and balanced efficient solutions but also offer enough flexibility to provide different solutions based on the decision maker's preferences.

Minimize
$$\gamma \lambda + (1 - \gamma) \sum_{k} \theta_{K} \mu_{k} (Z^{k}(x))$$
 (56)

s.t
$$\lambda \le \mu_k \left(Z^k(\mathbf{x}) \right) \quad \forall k = 1, 2, \dots, K; \ x \in X$$
 (57)

$$g_i(x_j) \le b_i \quad \forall i = 1, 2, \dots, m; \ j = 1, 2, \dots, n$$
 (58)

$$x_j \ge 0 \quad \forall j \tag{59}$$

$$\lambda, \, \lambda_k, \, \gamma \in [0, 1] \tag{60}$$

where *K* is the total number of fuzzy objectives, $Z^{k}(x)$ denotes the *k*th objective function, $\mu_{k}(Z^{k}(x))$ is the membership function of fuzzy goal *k*, which denotes the satisfaction degree of the *k*th objective function, based on the following formulation:

$$\mu_k (Z^k(\mathbf{x})) = \begin{cases} 1 & \text{if } Z^k(x) \le L_k \\ \frac{U_k - Z^k(x)}{U_k - L_k} & \text{if } L_k < Z^k(x) < U_k \\ 0 & \text{if } Z^k(x) \ge U_k \end{cases}$$
(61)

 θ_k represents the relative importance of objective *k* that is determined by the decision makers based on their preferences such that $\sum_k \theta_k = 1$, $\theta_k \ge 0$, and γ is the coefficient of compensation defined within the interval [0, 1] that can be determined through a consensus decision-making process. The coefficient of compensation controls the minimum satisfaction degree and the compromise degree among the objectives implicitly (Torabi and Hassini 2008); in other words, it is the degree of decision makers' willingness of to sacrifice their aspiration levels for their goals (Selim and Ozkarahan 2008). In this process, complete unanimity is not the goal and rarely possible. Constraints 58 and 59 include all constraints from the robust counterpart formulation.

According to the above discussion, in this paper, the proposed hybrid solution approach can be summarized in the following steps:

Step1: Develop the conventional linear programming formulation of the problem similar to the model presented in Sect. 3.

Step 2: Rewrite the model based on a robust optimization formulation.

Step 3: Define the uncertainty and reliability levels, if applicable.

Step 4: Solve the first objective function as a single objective problem. Continue this process K times for the K objective functions. If the decision makers select one of them as a preferred compromise solution, then go to the final step. Otherwise go to the next step.

Step 5: Evaluate the objective function at the Kth solution and determine the best lower bound (L_k) and the worst upper bound (U_k) .

Step 6: Define the coefficient of compensation (γ) and relative importance of each objective (θ_k).

Step 7: Determine a membership function for each objective function according to formulation 61.

Step 8: Convert the robust counterpart optimization formulation (in step 2) to EACLLM based on the IFGP model (56, 57, 58, 59, 60).

Step 9: Solve the model and present the solution to the decision makers. If the decision makers are satisfied with the solution, go to the final step. Otherwise go to the next step.

Step 10: Modify the coefficient of compensation (γ), relative importance (θ_k), or the membership functions by considering only the following variations: a) an increase in the lower bound for the maximization objective and b) a decrease in the upper bound for the minimization objective; then, go to Step 7. Otherwise, go to the next step.

Step 11: Back to Step 3.

Step 12: Stop.

Computational experiments

To assess the performance of the three robust counterpart optimization formulations in the CLL model, all three EACLLMs are solved in CPLEX 12.2 using a PC with a 2.3-GHZ CPU and 1 GB of RAM. They are examined in two steps. In the first step, the EACLLMs are tested on 8 test scenarios with different sizes, uncertainty, and reliability levels by fixing the coefficient of compensation and relative importance. In the second step, the EACLLMs are examined based on the various coefficients of compensation and relative importance for one scenario. We set a bounded and symmetric uncertainty in demand and return products. Let us consider a demand with 40 % variability; it takes on values in the range [80,190] and has a nominal value of 135. The other parameters are generated randomly using the uniform distribution specified in Table 2.

Different scenarios

Through EACLLM, Bertsimas' formulation is solved based on four uncertainty levels (0, 0.2, 0.5, 1) and four reliability levels (50 %, 62.5 %, 70 %, 75 %), which indicate the probability that the constraint is violated. Under Lin's formulation, we assume three uncertainty levels (0, 0.2, 0.5), three reliability levels with a minimum of 62.5 % (because a smaller amount causes the model to be infeasible), and an infeasibility tolerance level equal to zero. By supposing that the first objective function is the most important objective, we consider that $\gamma = 0.4$ and $\theta = 0.6$.

Table 3 shows that the results of the deterministic formulation are the same as those of Bertsimas' and Lin's formulations presented in Tables 4 and 5 when the uncertainty and reliability levels are zero and 75 %, respectively. In Table 3, Soyster's formulation shows the same results obtained using Bertsimas' formulation (Table 4) when the uncertainty level is 1 and the reliability level is 50 %. This means that for scenario 1, the cost is guaranteed to be below 33,903 with a probability of 50 % in the presence of 100 % uncertainty in the amount of demand and return products.

Comparing Bertsimas' and Lin's formulations in terms of the objective reveals that Bertsimas' formulation outperforms Lin's for all scenarios and different uncertainty and reliability levels, as shown in Tables 4 and 5. These tables show the gap between the two formulations, which widens as the scenario size and uncertainty level increase along with a decrease in reliability level. Furthermore, in Bertsimas' formulation, the increase in CPU time with the scenario size is smaller than that in Lin's formulation.

As summarized in Table 6, we can conclude that among the three robust formulations, Soyster's formulation, with the highest level of conservatism, is not flexible to adjust the degree of robustness. In Lin's formulation, this adjustment is made by changing the uncertainty level or probability of constraint violation (reliability level) or both. The combination of uncertainty and reliability levels makes Lin's model more conservative and more likely to obtain infeasible solutions. Bertsimas' formulation is able to adjust the degree of conservatism through the uncertainty level (level of robustness).



Different compromise solutions

In this step, EACLLMs are evaluated based on the different coefficients of compensation $(\gamma = 0 - 1)$ and relative importance $(\theta = 0 - 1)$ for one scenario (Table 7). Due to space limitations, the details of the compromise solutions obtained using the different parameters are not presented here, but can be made available upon request.

The solutions show that in approximately 85 % of cases, Bertsimas' EACLLM presents a better satisfaction degree for the first objective. However, this amount decreases to approximately 60 % for the second objective. For a better assessment, we analyze and compare the performance of the EACLLMs using the following distance and dispersion measures.

To determine the degree of closeness of each EACLLM to the ideal solution, we define the following family of distance functions (Torabi and Hassini 2008; Steuer 1986):

$$D_p(Z^k(\mathbf{x})) = \left[\sum_{k=1}^{K} \theta_k^p (1 - \mu_k(Z^k(\mathbf{x})))^{1/p}\right] \qquad p \ge 1 \text{ and integer}$$

(62)

where the power *p* is a distance parameter, p = 1, 2 indicate the longest and shortest distances, in the geometrical sense, respectively, and $p = \infty$ is the shortest distance, in the numerical sense. Thus, the best approach producing a preferred compromise solution is that in which the minimum $D_p(Z^k(\mathbf{x}))$ is achieved by the solution with respect to some *p*.

The range of satisfaction degrees (ARSD) is a dispersion index that is computed as follows [21]:

$$\operatorname{RSD}(Z^{k}(x)) = \max_{k} \left(\mu_{k}(Z^{k}(x)) \right) - \min_{k} \left(\mu_{k}(Z^{k}(x)) \right)$$
(63)

This index helps us measure the degree of balance involved in developing a compromise solution by considering the maximum difference between the satisfaction degrees of objectives.

By comparing the EACLLMs of Soyster, Bertsimas and Lin based on the above two measures over the change in γ and θ values, we can derive the following information:

- Table 8 shows the minimum distance measure over the change in γ and θ . It is clear that Bertsimas' EACLLM presents minimum distance values for all distance parameters (*p*) when $\theta \ge 0.3$. Otherwise, Soyster's EACLLM provides a better degree of closeness to the ideal solution than the other EACLLMs.
- Table 9 shows that all three EACLLMs present almost the same dispersion measure over the change in γ and θ values for both objectives.
- Considering the same dispersion measure for all EACLLMs, Bertsimas' EACLLM is the best choice,

with a minimum degree of closeness to the ideal solution and nearly the highest satisfaction degree with respect to both objectives for decision makers, except when $\theta \leq 0.2$.

 Overall, according to the above analysis (in Sects. 5.1– 5.2), Bertsimas' EACLLM presents the most effective and efficient robust counterpart formulation at least for location-allocation problems.

Facility location problems locate a set of facilities (resources) to minimize the cost of satisfying some set of demands (of the customers) with respect to some set of constraints. Facility location decisions are critical elements in strategic planning for a wide range of private and public firms. The branches of locating facilities are broad and long-lasting, influencing numerous operational and logistical decisions. High costs associated with property acquisition and facility construction make facility location or relocation projects long-term investments. Decision makers must select sites that will not only perform well according to the current system state, but also continue to be profitable for the facility's lifetime, even as environmental factors change, populations shift, and market trends evolve. Finding robust facility locations is thus a difficult task, demanding decision makers to account for uncertain future events.

The results of paper show that the formulation proposed by Bertsimas and Sim is the most effective and efficient robust counterpart formulation for finding robust facility locations, with its unique advantages, that is,

- It does not increase the problem size substantially. From the results, we can see that the size of robust formulations do not increase much, because the increase in the number of constraints and variables is at the same scale as the number of the uncertain parameters.
- It maintains its linearity.
- It guarantees the feasibility for the robust optimization problem.
- It needs less CPU time and random-access memory (RAM) to be solved.
- It has the ability to control the degree of conservatism for every constraint.
- It provides a better final solution.

Conclusions

Unlike previous studies, which consider only a single product or single period in multi-objective function problems, this paper proposed a mathematical model for multiperiod multi-product CLL problems. We considered the

 Table 2
 The value of the parameters used in the test scenarios

Parameter	Range			Parameter	Range	Parameter	Range
FJ_j, FL_l	U(1,800, 2,600)	CR_{rp}^{t}	U(250, 350)	DP_{kp}^t	U(80, 190)	$TI_{ijp}, TJ_{jkp}, TK_{klp}$	U(4, 10)
FR_r	U(3,000, 4,000)	CI_{ip}^t	U(500, 750)	AR_{kp}^{t}	U(0.6, 0.7)	$TL_{lrp}, TS_{lsp}, TR_{rjp}$	U(4, 10)
FS_s	U(1,500, 2,200)	CS_{sp}^{t}	U(80, 150)	AS_p^t	U(0.15, 0.20)	MJ_j^t, ML_l^t, MR_r^t	U(1, 5)
FH_h	U(600, 1,000)	PR_{rp}	U(2, 4)	AC_p	U(0.8, 1)	TD_{jkp}, TC_{klp}	U(5, 8)
ER_r^t	U(300, 700)	PI_{ip}	U(3, 5)	CJ_{jp}^t, CL_{lp}^t	U(200, 350)	ED_{kp}^t, EC_{kp}^t	U(4, 6)
EJ_j^t, EL_l^t	U(200, 500)			GJ_j, GL_l, GR_r	U(50, 100)	PJ_{jp}, PL_{lp}	U(1.5, 3)

Scenario no.	Scenario specifications	Deterministic	c formulation	Soyster's fo	rmulation
	$p/t/i/j/k/l/r \le s$	Objective	CPU time	Objective	CPU time
1	4/3/2/3/5/3/1/1	24,016	624	33,903	1,029
2	6/2/5/8/10/5/2/1	27,390	2,028	39,223	1,997
3	3/2/20/15/35/13/6/3	31,276	5,445	44,764	5,709
4	2/2/30/20/50/17/8/4	35,657	7,394	50,421	7,598
5	2/2/30/30/70/25/15/7	40,098	14,096	56,654	14,103
6	3/3/30/40/80/30/25/15	101,944	36,692	143,913	36,707
7	4/3/30/50/100/40/30/20	163,504	82,222	230,788	95,301
8	5/3/30/70/150/50/35/20	304,410	179,728	429,663	189,899

Table 4 Results of Bertsimas' formulation

Table 3 Results ofdeterministic and Soyster's

formulations

Scenario no.	$\beta = 75 \%$,	$\Gamma = 0$	$\beta = 70$ %,	$\Gamma = 0.2$	$\beta = 62.5$ %	b, $\Gamma = 0.5$	$\beta = 50 \%$,	$\Gamma = 1$
	Objective	CPU time	Objective	CPU time	Objective	CPU time	Objective	CPU time
1	24,016	1,279	25,994	982	28,960	1,170	33,903	1,014
2	27,390	2,309	29,756	2,590	33,306	2,637	39,223	2,511
3	31,276	6,692	33,954	9,396	37,985	6,614	44,764	5,913
4	35,657	7,535	38,603	7,347	43,034	7,987	50,421	7,659
5	40,098	14,898	43,405	14,774	48,366	14,462	56,654	14,194
6	101,944	39,516	110,333	37,877	122,917	37,658	143,913	38,017
7	163,504	86,210	176,956	103,849	197,133	87,428	230,788	84,209
8	304,410	184,861	329,460	192,005	367,036	190,492	429,663	198,738

issue of balancing cost and delivery/collection times by considering a multi-objective model. Moreover, the model supported facility expansion for each facility except for plants and recycling centers and also considered cost savings associated with hybrid centers.

By considering multiple objectives and unknown parameters, the above CLL network was studied by developing a hybrid solution approach based on the IFGP model and three robust counterpart optimization formulations proposed by Soyster, Bertsimas, and Lin. The numerical results showed that Soyster's EACLLM is the most conservative formulation without the ability to adjust the degree of robustness, which means it gives up too much optimality for the nominal problem. Between the other two with the ability to adjust the level of conservatism, Bertsimas proposed a more appropriate formulation based on modeling and numerical aspects. Bertsimas' EACLLM does not increase the problem size considerably and preserves linearity. The numerical results showed that it outperforms Lin's and Soyster's EACLLM in terms of the final solutions obtained, the degree of closeness to the ideal solution, satisfaction degree and the level of conservatism, in addition to guaranteeing the feasibility of the RO formulation. Additionally, the results indicated that in



Table 5 Results of Lin's formulation

Scenario no.	$\beta = 75 \%, 1$	$\Gamma = 0$	$\beta = 70$ %, 1	$\Gamma = 0.2$	$\beta = 62.5$ %	, $\Gamma = 0.5$
	Objective	CPU time	Objective	CPU time	Objective	CPU time
1	24,016	811	28,099	2,699	35,699	1,061
2	27,390	1,981	32,046	2,231	Infeasible	Infeasible
3	31,276	6,209	36,601	5,772	Infeasible	Infeasible
4	35,657	6,973	41,735	7,979	53,029	7,831
5	40,098	13,775	46,914	14,087	59,587	14,836
6	101,944	39,236	119,275	38,345	151,428	38,891
7	163,504	83,881	191,300	81,588	242,878	85,332
8	304,410	237,558	356,159	333,029	452,051	260,498

Table 6 Short summary of the differences between Bertsimas' and Lin's formulations

Formulation	Objective	CPU time	Level of conservatism	Feasible solution	Type of uncertainty	Model dimensions $(K = \text{no. uncertain parameter})$
Bertsimas	Better solution	Less time	Less conservatism	Guarantee	Bounded and symmetric	n + k + l variables m + k + n constraints
Lin	-	-	-	No guarantee	Bounded with/without symmetric	n + 2 k variables m + 2 k constraints
Table 7 The	size of the test			ncertainty R	eliability Coefficient of	Relative

Table 7 The size of the test scenario and value of some parameters	Scenario specifications <i>p/t/i/j/k/l/r\ s</i>	Uncertainty level	Reliability level	Coefficient of compensation	Relative importance
	2/3/5/8/20/5/2/1	0.2	0.7	0–1	0–1

Table 8 Performance comparison based on the minimum distance measure

Coefficient of	Distance	Relative	importance	
compensation	parameter	$\theta \leq 0.2$	$0.3 \le \theta \le 0.5$	$\theta \geq 0.6$
$\gamma \le 0.2$	p = 1	Soyster	Bertsimas	Bertsimas
	p = 2	Soyster	Bertsimas	Bertsimas
	$p = \infty$	Soyster	Bertsimas	Bertsimas
$0.3 \le \gamma \le 0.5$	p = 1	Soyster	Bertsimas	Bertsimas
	p = 2	Soyster	Bertsimas	Bertsimas
	$p = \infty$	Soyster	Bertsimas	Bertsimas
$\gamma \ge 0.6$	p = 1	Soyster	Bertsimas	Bertsimas
	p = 2	Soyster	Bertsimas	Bertsimas
	$p = \infty$	Soyster	Bertsimas	Bertsimas

Bertsimas' EACLLM, the growth in CPU time with increasing scenario size is less than that exhibited by Lin's EACLLM.

There are several possible extensions to this work that may be interesting lines of future research. These include

A comparative study between the proposed hybrid ٠ solution approach and other solution approaches

Table 9 Performance comparison based on the minimum dispersion measure

Coefficient of	Objective	Relative	importance	
compensation	function	$\theta \le 0.2$	$0.3 \le \theta \le 0.5$	$\theta \ge 0.6$
$\gamma \le 0.2$	Obj 1	Soyster	All of them	All of them
	Obj 2	All of them	All of them	Bental
$0.3 \le \gamma \le 0.5$	Obj 1	All of them	All of them	All of them
	Obj 2	All of them	All of them	All of them
$\gamma \geq 0.6$	Obj 1	All of them	All of them	All of them
	Obj 2	All of them	All of them	All of them

used to solve multi-objective models under uncertainty.

- Considering the model proposed in this paper under ٠ different types of uncertainties and risk.
- Using the model and hybrid solution approach for real-٠ world cases.

J Ind Eng Int (2015) 11:237-252



Open Access This article is distributed under the terms of the Creative Commons Attribution License which permits any use, distribution, and reproduction in any medium, provided the original author(s) and the source are credited.

References

- Ben-Tal A, Nemirovski A (2000) Robust solutions of linear programming problems contaminated with uncertain data. Math Program 3(88):411–421
- Berman O, Ganz Z, Wagner JM (1994) A stochastic optimization model for planning capacity expansion in a service industry under uncertain demand. Nav Res Log 41:545–564
- Bertsimas D, Sim M (2004) The price of robustness. Oper Res 1(52):35–53
- Chao-Fang H (2007) A fuzzy goal programming approach to multiobjective optimization problem with priorities. Eur J Oper Res 1(176):1319–1333
- Deb K (2008) Multi-objective optimization using evolutionary algorithms. John Wiley & Sons, New York
- Easwaran G, Uster H (2009) Tabu search and benders decomposition approaches for a capacitated closed-loop supply chain network design problem. Transp Sci 43(3):301–320
- Easwaran G, Uster H (2010) A closed-loop supply chain network design problem with integrated forward and reverse channel decisions. IIE Trans 42(11):779–792
- El-Sayed M, Afia N, El-Kharbotly A (2010) A stochastic model for forward-reverse logistics network design under risk. Comput Ind Eng 58(3):423–431
- Eppen GD, Martin RK, Schrage L (1989) A scenario approach to capacity planning. Oper Res 37:517–527
- Fleischmann M, Beullens P, Bloemhof-Ruwaard JM, Wassenhove LNV (2001) The impact of product recovery on logistics network design. Prod Oper Manag 10(2):156–173
- Jayaraman V, Guide V, Srivastava R (1999) A closed-loop logistics model for remanufacturing. J Oper Res Soc 50(5):497–508
- Ko HJ, Evans GW (2007) A genetic algorithm-based heuristic for the dynamic integrated forward/reverse logistics network for 3Pls. Comput Oper Res 34(2):346–366
- Krikke H, Bloemhof-Ruwaard J, Van Wassenhove LN (2003) Concurrent product and closed-loop supply chain design with an application to refrigerators. Int J Prod Res 41(16):3689–3719
- Laguna M (1998) Applying robust optimization to capacity expansion of one location in telecommunications with demand uncertainty. Manag Sci 44:S101–S110
- Lai YJ, Hwang CL (1993) Pssibilistic linear programming for managing interest rate risk. Fuzzy Set Syst 2(54):135–146
- Lee DH, Dong M (2008) A heuristic approach to logistics network design for end-of-lease computer products recovery. Transp Res E-Log 44(3):455–474
- Lee DH, Bian W, Dong M (2007a) Multi-objective model and solution method for integrated forward and reverse logistics network design for third-party logistics providers. Transp Res Rec 2032(06):43–52
- Lee DH, Dong M, Bian W, Tseng YJ (2007b) Design of product recovery networks under uncertainty. Transp Res Rec 03:19–25
- Lee D, Dong M, Bian W (2010) The design of sustainable logistics network under uncertainty. Int J Prod Econ 128(1):159–166
- Li XQ, Zhang B, Li H (2006) Computing efficient solutions to fuzzy multiple objective linear programming problems. Fuzzy Set Syst 10(157):1328–1332
- Lin X, Janak SL, Floudas CA (2004) A new robust optimization approach for scheduling under uncertainty: bound uncertainty. Comput Chem Eng 28(6–7):1069–1085

- Listes O (2007) A generic stochastic model for supply-and-return network design. Comput Oper Res 34(2):417–442
- Lu Z, Bostel N (2007) A facility location model for logistics systems including reverse flows: the case of remanufacturing activities. Comput Oper Res 34(2):299–323
- Marin A, Pelegrin B (1998) The return plant location problem: modeling and resolution. Eur J Oper Res 104(2):375–392
- Mehrbod M, Tu N, Miao L, Wenjing D (2012) Interactive fuzzy goal programming for a multi-objective closed-loop logistics network. Ann Oper Res 201(1):367–381
- Mehrbod M, Xue ZJ, Miao L, Lin WH (2014) A straight priority based genetic algorithm for a logistics network. RAIRO Oper Res. doi:10.1051/ro/2014032
- Min H, Ko HJ (2008) The dynamic design of a reverse logistics network from the perspective of third-party Logistics service providers. Int J Prod Econ 113(1):176–192
- Mulvey JM, Vanderbei RJ (1995) Robust optimization of large-scale systems. Oper Res 2(43):264–281
- Murphy FH, Weiss HJ (1990) An approach to modeling electric utility capacity expansion planning. Nav Res Log 37:827–845
- Pishvaee MS, Torabi SA (2010) A possibilistic programming approach for closed-loop supply chain network design under uncertainty. Fuzzy Set Syst 161(20):2668–2683
- Pishvaee MS, Jolai F, Razmi J (2009) A stochastic optimization model for integrated forward/reverse logistics network design. J Manuf Syst 28(4):107–114
- Pishvaee MS, Farahani RZ, Dullaert W (2010) A memetic algorithm for bi-objective integrated forward/reverse logistics network design. Comput Oper Res 37(6):1100–1112
- Pishvaee MS, Rabbani M, Torabi SA (2011) A robust optimization approach to closed-loop supply chain network design under uncertainty. Appl Math Model 35(2):637–649
- Ramezani M, Bashiri M, Moghadam RT (2013) A new multiobjective stochastic model for a forward/reverse logistic network design with responsiveness and quality level. Appl Math Model 1–2(37):328–344
- Sahinidis NV, Grossmann IE (1992) Reformulation of the multiperiod MILP model for capacity expansion of chemical processes. Oper Res 40(1):S127–S144
- Selim H, Ozkarahan I (2008) A supply chain distribution network design model: an interactive fuzzy goal programming-based solution approach. Int J Adv Manuf Tech 3(36):401–418
- Sim M (2004) Robust optimization. Dissertation, Massachusetts Institute of Technology
- Soyster AL (1973) Convex programming with set-inclusive constraints and applications to inexact linear programming. Oper Res 5(21):1154–1157
- Steuer R (1986) Multiple criteria optimization: theory, computation, and application. John Wiley & Sons, New York
- Swaminathan JM (2000) Tool capacity planning for semiconductor fabrication facilities under demand uncertainty. Eur J Oper Res 120:545–558
- Torabi SA, Hassini E (2008) An interactive possibilistic programming approach for multiple objective supply chain master planning. Fuzzy Set Syst 2(159):193–214
- Uster H, Easwaran G, Akcali E, Cetinkaya S (2007) Benders decomposition with alternative multiple cuts for a multi-product closed-loop supply chain network design model. Nav Res Log 54(8):890–907
- Vahdani B, Moghaddam RT, Modarres M, Baboli A (2012) Reliable design of a forward/reverse logistics network under uncertainty: a robust-M/M/C queuing model. Transp Res E-Log 48:1152– 1168
- Wang HF, Hsu HW (2010a) A closed-loop logistic model with a spanning-tree based genetic algorithm. Comput Oper Res 37(2):376–389



- Wang HF, Hsu HW (2010b) Resolution of an uncertain closed-loop logistics model: an application to fuzzy linear programs with risk analysis. J Environ Manag 91(11):2148–2162
- Werners B (1988) Aggregation models in mathematical programming. In: Mitra G (ed) Mathematical Models for Decision Support. Springer-Verlag, Berlin, pp 295–305
- Zarei M, Mansour S, Kashan AH, Karimi B (2010) Designing a reverse logistics network for end-of-life vehicles recovery. Math Probl Eng. doi:10.1155/2010/649028
- Zimmermann HJ, Zysno P (1983) Decisions and evaluations by hierarchical aggregation of information. Fuzzy Set Syst 1–3(10):243–260